Affordable Flexible Earthquake Protection

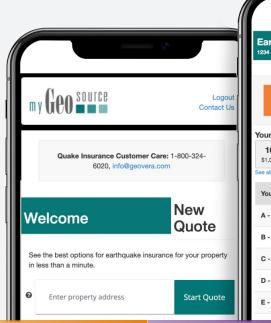
CALIFORNIA QUICK REFERENCE GUIDE

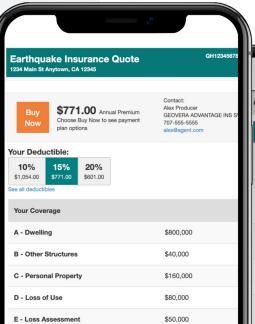
for GeoVera Elite Earthquake Insurance Agents

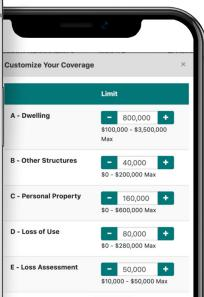


FEATURES

Coverage A up to \$3.5M
Rates 5% less than competitors in most areas
More swimming pool coverage
Expert inhouse claims @ GeoVera
Rated "A" (Excellent) by A.M. Best







Earthquake Insurance More Deductibles

Flexibility

Most affordable Rates

Available to GeoVera Elite Agents only.

QuakeInsurance.com/ELITE

LOGIN AT MYGEOSOURCE.COM TO QUOTE, BIND, PAY AND MANAGE.

AGENCY SUPPORT

Visit: QuakeInsurance.com/ELITE Email: marketing@mygeosource.com

Call: (707) 863-3777

CUSTOMER SERVICE

24/7 Automated Policy Service: Call: (800) 324-6020 Email: info@geovera.com

CLAIMS

Report Claims online at myGeoSource.com or Call: (800) 859-8734

Flexible Earthquake Protection by GeoVera

This policy is underwritten by Homesite Insurance Company of CA, an A.M. Best Company "A" (Excellent) rated carrier who is held to unbeatable standards for overall performance. As a servicing partner, GeoVera, with decades of experience, adds a proven history of earthquake-risk policy management and claims expertise to deliver exceptional service.

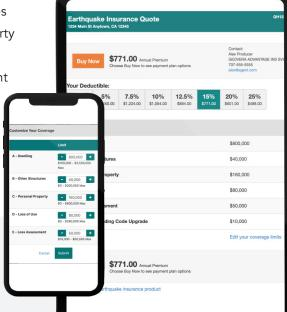
Eligibility Guidelines

- Dwelling Type: 1-4 Unit Family Residences
- Construction: Wood Frame, Wood Frame with Stucco & Masonry Veneer
- Levels: 1-3 stories
- Homes built 1940 & newer
- Retrofit discount available
- Available throughout California, except Alameda County

Split Limit Policy

The earthquake dwelling limit will match the Coverage A dwelling limit on your client's homeowners or standard dwelling fire policy. You can increase the limit if needed to cover additional needs such as demand surge. You can edit coverages within program limits to provide your client with the flexibility they need.

- A Dwelling up to \$3.5M
- B Other Structures
- C Personal Property
- D Loss of Use
- E Loss Assessment
- F Limited
 Building Code
 Upgrade



Rated "A" (Excellent)



Dwelling Coverage

Coverage A \$100,000 to \$3,500,000

Sublimits

- Swimming pools \$25k/50k
- Chimneys \$10k
- Loss Assessment \$10k/\$50k
- Building Code Upgrade \$10k

Deductibles

2.5% / 5% / 7.5% / 10% / 12% / 15% / 20% / 25%

Payment Plans

Pay online with ACH / Debit / Credit Auto Pay available \$10 installment fee waived on Auto Pay

6 Pay / 3 Pay / Full Pay

QuakeInsurance.com/elite

Learn how to grow your earthquake business fast with GeoVera. Visit our Elite Agent resource center for training videos, marketing materials, sales campaigns, or schedule a session with an expert earthquake sales leader in your area.



